5. Approximate Solutions for Reactivity Ramps

- Reactivity Mechanisms
 - characterized by:
 - 1. <u>reactivity worth</u>. (mk) $\Delta \rho = \lambda_0 \lambda_1$.

Must be greater than the reactivity effect to be compensated.

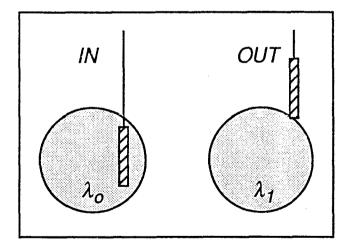
2. <u>insertion rate</u> (mk/s) $\Delta \rho / \Delta t$

Must be as rapid as the effect to be controlled.

 The reactivity worth is obtained from the difference of eigenvalues between 2 diffusion calculations:

$$\delta \rho_{rod} = \rho_1 - \rho_0$$

= $(1 - \lambda_1) - (1 - \lambda_0)$
= $\lambda_0 - \lambda_1$
= $-\Delta \lambda$



- It is extremely difficult to obtain an analytical solution to the P.K. equations when reactivity varies with time. A numerical solution is usually obtained. For an analytical solution, an approximation is required.
- We will consider a Reactivity Ramp: $\rho(t) = \mu t$

CANDU Reactor Control

Inherent Reactivity Effects in CANDU 600

CAUSE	REACTIVITY WORTH	INSERTION RATE
Fuel and coolant warm-up: (25 °C to 290 °C)	fresh fuel: - 7 mk equilibrium: +3 mk	seconds, minutes
Reactor power: 0 to 100% FP	fresh fue!: - 9.4 mk equil.: -4.5 mk	seconds, minutes
Moderator temperature: 40 °C to 70 °C	fresh fuel: - 2.1 mk equil.: +2.7 mk	hours (seasons)
Fuel burnup: - initial excess reactivity - reactivity decline - refueling one channel	≈ 20 mk -0.4 mk/day 0.35 mk	2-3 months (continuous) hour
Coolant density: 0.8 → 0 g/cc (LOCA)	fresh fuel: + 15 mk equil.: + 10 mk	0.1 - 2 s

Reactivity Mechanisms in CANDU 600

TYPE	REACTIVITY WORTH	INSERTION RATE
Reactor Regulating System - primary : 14 Liquid Zone Controllers - secondary: 4 Solid Control Rods	6 mk 10 mk	±0.14 mk/s ±0,09 mk/s
Long Term Reactivity Control - 21 Adjuster Rods (7 banks) - Soluble Poison (boron + gadolinium)	15 mk Iarge	±0,2 mk/s hours, days
Emergency Shutdown Systems - 28 Shut Off Rods - Gadolinium Injection	-60 mk very large	1.3 s 2.5 s

.

Constant Delayed Source (CDS) Approximation

• Delayed source does not vary rapidly: we assume it does NOT vary at all over a limited period of time (*t* is small)

$$s_{d}^{CDS}(t) = s_{do}$$
$$= \sum_{k=1}^{K} \lambda_{k} \frac{\beta_{k}}{\lambda_{k}} p_{o}$$
$$= \beta p_{o}$$

• We obtain:

$$A \frac{d\rho}{dt} = [\rho(t) - \beta]\rho(t) + s_{do} + s(t)$$

- Considerably more simple than original equations, even with only 1 delayed neutron group (1DG).
- The CDS equation can be integrated for an *arbitrary variation* of $\rho(t)$:

$$p(t) = e^{\int_0^t \left(\frac{\rho(\tau)-\beta}{\Lambda}\right) d\tau} \left\{ p_0 + \int_0^t \left[\frac{s_{d0}+s(t')}{\Lambda}\right] \cdot e^{-\int_0^t \left(\frac{\rho(\tau)-\beta}{\Lambda}\right) d\tau} dt' \right\}$$

When reactivity is *constant* (step insertion at *t* =0)

$$\rho(t) = e^{\left(\frac{\rho-\beta}{\Lambda}\right)t} \left\{ p_o + \int_0^t \left[\frac{s_{do}+s(t')}{\Lambda}\right] \cdot e^{-\left(\frac{\rho-\beta}{\Lambda}\right)t'} dt' \right\}$$

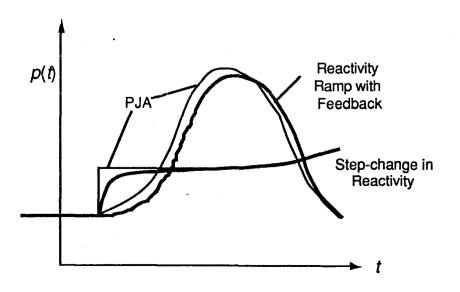
Prompt Jump Approximation (PJA)

- Response to step-change in reactivity showed *one* component responding very rapidly, while all other components were related to the delayed neutron source.
- Assume the prompt response to be essentially instantaneous:

$$T_{\rho} = \frac{\Lambda}{\beta - \rho} \rightarrow 0$$
 with PJA

Reactivity Neutron Power p(t) p(t) p(t) p(t) $p_{pj}(t)$ $p_{pj}(t)$

• PJA response is always <u>ahead</u> of the real solution:



$$\Lambda \rightarrow 0$$

----- .

Prompt Jump Approximation (cont'd)

• The amplitude equation can be written:

$$\frac{d\rho}{dt} = \frac{\rho(t) - \beta}{\Lambda} \rho(t) + \frac{s_d(t)}{\Lambda} + \frac{s(t)}{\Lambda}$$

• Making $\Lambda \rightarrow 0$:

$$p_{\rho j}(t) = \frac{s_d(t) + s(t)}{\beta - \rho(t)}$$

(see source multiplication formula)

One Delayed Group:

$$s_d(t) = \lambda \zeta(t)$$

$$\frac{d\zeta}{dt} = \beta p(t) - \lambda \zeta(t)$$

1. from above:

$$[\rho(t)-\beta]p(t) + \lambda \zeta(t) + s(t) = 0$$

2. derive with *t*:

$$[\rho(t)-\beta]\frac{d\rho}{dt} + \frac{d\rho}{dt}\rho(t) + \lambda\frac{d\zeta}{dt} + \frac{ds}{dt} = 0$$

3. eliminate $d\zeta/dt$:

$$\frac{d\rho}{dt} = \frac{\left[\lambda \rho(t) + d\rho/dt\right]}{\beta - \rho(t)} \rho(t) + \left[\lambda s(t) + \frac{ds}{dt}\right]$$

4. initial condition:

$$p^o = p(0^+) = \left(\frac{\beta - \rho_o}{\beta - \rho^+}\right)p_o$$

• general solution (PJA):

$$\begin{aligned} \rho_{pj}(t) &= \exp\left[\int_{0^{+}}^{t} \left(\frac{\lambda\rho(t') + d\rho/dt'}{\beta - \rho(t')}\right) dt'\right] \\ &\left\{\rho^{o} + \int_{0^{+}}^{t} \left(\frac{\lambda s(t') + ds/dt'}{\beta - \rho(t')}\right) \exp\left[-\int_{0^{+}}^{t} \left[\frac{\lambda\rho(\tau) + d\rho/d\tau}{\beta - \rho(\tau)}\right] d\tau\right] dt'\right\} \end{aligned}$$

Log-Rate

- The Log-Rate (or logarithmic derivative) can be measured.
- For an initially critical reactor (no source s):

$$\tau(t) \equiv \frac{1}{\rho} \frac{d\rho}{dt} = \frac{\lambda \rho(t) + d\rho/dt}{\beta - \rho(t)}$$

- important observations:
 - rate of change of power in a nuclear reactor is not only function of the dynamic reactivity ρ(t). It is also a function of the *rate of change* of reactivity dp/dt. ⇒ denotes <u>the importance insertion rate (speed)</u> <u>of reactivity mechanisms</u>.
 - 2. power can *decrease* even if reactor is <u>supercritical</u> ($\rho(t)>0$), if:


$$\frac{d\rho}{dt} < -\lambda\rho$$

3. power can *increase* even if reactor is <u>subcritical</u> ($\rho(t)<0$), if:

$$\frac{d\rho}{dt} > -\lambda\rho$$

• <u>Concl</u>.:

When reactivity varies continuously, reactor response is sensitive to the rate of change of reactivity.



- $\begin{array}{c} 0 & t \leq 0 \\ \\ \rho_o + \mu t & t > 0^+ \end{array}$ $\rho(t)$
- The solution can be expressed as: • where:

$$p_{pj}(t) = p^{o} e^{l_{1}(t)} \cdot e^{l_{2}(t)}$$

$$I_1(t) = \int_0^t \frac{d\rho/dt}{\beta - \rho(t)} dt$$

$$= \int_{\rho_0}^{\rho(t)} \frac{d\rho}{\beta - \rho}$$

$$= -\ln\left(\frac{\beta - \rho(t)}{\beta - \rho_o}\right)$$
$$I_2(t) = \int_0^t \frac{\lambda \rho(t')}{\beta - \rho(t')} dt'$$

$$= \int_{0}^{t} \frac{\lambda \rho_{o}}{\beta - \rho_{o} - \mu t'} dt' + \int_{0}^{t} \frac{\lambda \mu t'}{\beta - \rho_{o} - \mu t'} dt'$$
$$= \frac{\lambda \rho_{o}}{\mu} \ln \left(\frac{\beta - \rho_{o}}{\beta - \rho(t)} \right) + \lambda \left[\frac{\beta - \rho_{o}}{\mu} \ln \left(\frac{\beta - \rho_{o}}{\beta - \rho(t)} \right) - t \right]$$

$$= \frac{\lambda\beta}{\mu} \ln\left(\frac{\beta-\rho_0}{\beta-\rho(t)}\right) - \lambda t$$

Application of PJA to a Reactivity Ramp (cont'd)

• we find:

$$p_{\rho j}(t) = p_o \left[\frac{\beta}{\beta - \rho(t)} \right] e^{-\lambda t} \left(\frac{\beta - \rho_o}{\beta - \rho(t)} \right)^{\frac{\lambda \beta}{\mu}}$$

• in the absence of an initial step ρ_o :

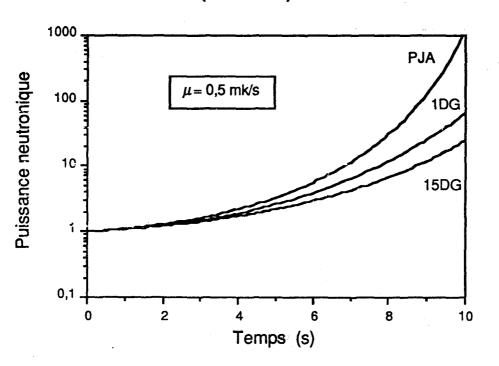
$$p_{\rho j}(t) = p_o e^{-\lambda t} \left(\frac{\beta}{\beta - \mu t}\right)^{1 + \frac{\lambda \beta}{\mu}}$$

• if μ is zero (no ramp), with an initial step ρ_0 , we find:

$$p_{\rho j}(t) = p_o \left(\frac{\beta}{\beta - \rho_o}\right) e^{\frac{\lambda \rho_o}{\beta - \rho_o} t}$$

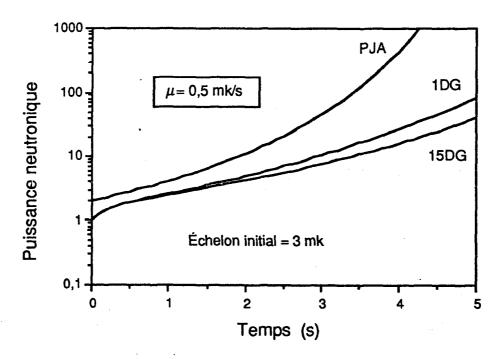
<u>Conclusion</u>:

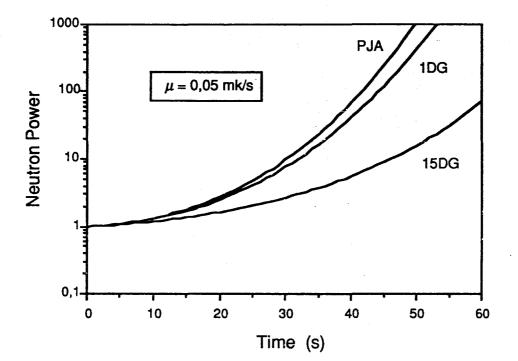
For constant reactivity (no ramp), the PJA reduces to the first term of the equation obtained with 1DG.



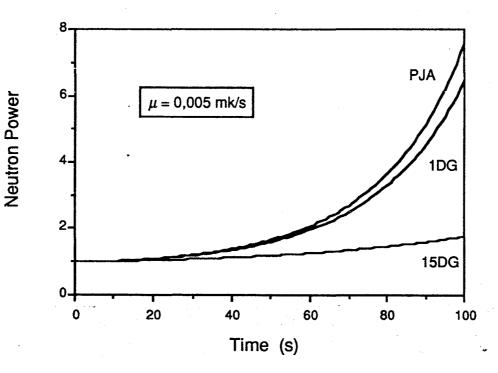
Reactivity Ramp in a CANDU Reactor (0.5 mk/s)

• with an initial step of 3 mk:

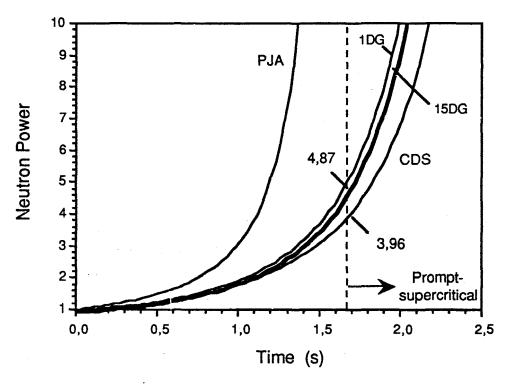




Small Reactivity Ramps in a CANDU Reactor



Large Reactivity Ramp in a CANDU Reactor (LOCA, 3.5 mk/s)



Observations:

- 1. PJA is <u>not</u> applicable (solution diverges as $\rho \Rightarrow \beta$)
- 2. CDS gives good results as long as $\rho < \beta$
- 3. For fast ramps, number of delayed groups is not significant (although the presence of the delayed source is important)

Assignment no 6

From the definition of the Point Kinetics Parameters, show that, for the extremely simplified case where:

- 1. the nuclear properties are uniform;
- 2. the reactor contains only one fissile isotope;
- 3. the neutrons are monoenergetic.
- a) the effective delayed neutron fraction becomes:

$$\beta = v_d h$$

b) the mean generation time can be written:

$$\Lambda = 1/(vv\Sigma_{f})$$

$$= \Delta t / v$$

where Δt_{r} is the mean time between fission events.

Assignment no 7

A CANDU reactor under equilibrium refueling is operating at full power when the Safety Shutdown System is activated. A negative reactivity of -30 mk is suddenly inserted, and the power drops very rapidly. The neutron power, as indicated by the control flux detectors, does not fall to zero;

- a) the power rapidly drops to a particular value, and afterwards, goes down at a much slower pace. Why does the power stop falling rapidly? At what power level (in % of full power, %FP) does the power tend to stabilize?
- b) what is the neutron power in the reactor after 1 minute?

Assignment no 8

The previous reactor has been shutdown for some time. The ionization chambers indicate a neutron power of 1.5×10^3 %FP. The operator demand a 50% power increase to the Reactor Regulating System (RRS). After a few minutes, power is stable at the new level, and the operators notices that the Liquid Zone Controler level has dropped by 15% and is now indicating 55% fill.

What will be the final Liquid Zone Control level when the reactor becomes critical?

(Assume that 100% displacement of LZC is worth 6 mk in reactivity)